

PUMP



🕞 💮 🗋 The Manual for Operating and Maintenance

GPD series Single-phase pipeline screened electric pump

Shinhoo CANNED MOTOR PUMP HEFEI XINHU CANNED MOTOR PUMP CO., LTD.

P.R.China P c:230088 Te1:+81-551-62379803 Fax:+81-551-62379801 Http:www.shinhoopump.com

Adopt ecotypic paper to print





The Manual for Operating and Maintenance

Content

1.Conditions of operation 4
2.Points for installation 6
3.Maintenance and repair9
4.Customer feedback 11
5.Guarantee card 12
6.Encasement bill 14
7.Certificate of quality 15

The GPD-S type The GPD type

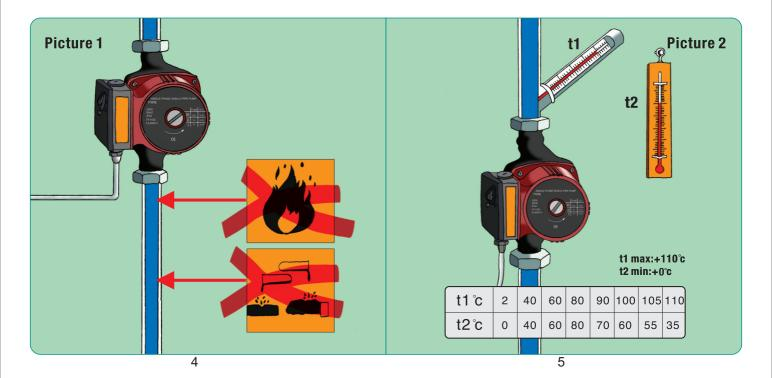


1. Conditions of operation

• Bearing of pump is lubricated with water, running without water can't exceed 10 seconds. Shown as Picture 1.

 The temperature of environment must be lower than that of media. Shown as Picture 2

The Manual for Operating and Maintenance



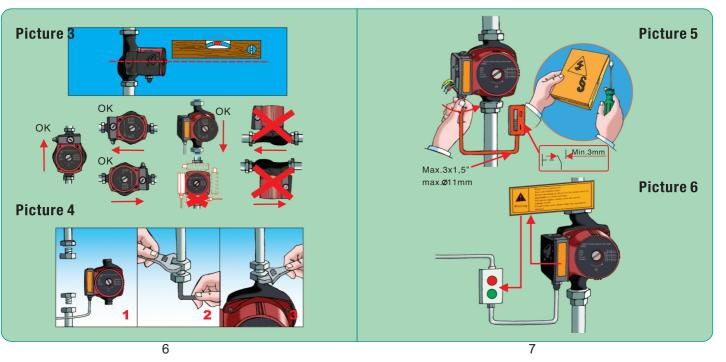
GPD series Single-phase pipeline screened electric pump

2. Points for installation

- Pump must be horizontally installed. Shown as Picture 3.
- Pump must be installed according to following procedures shown as Picture 4.



- Beware to use electricity, invite technician to install the pump according to electricity using regulations if necessary. Shown as Picture 5.
- Please read the warnings carefully before installation. Shown as Picture 6.



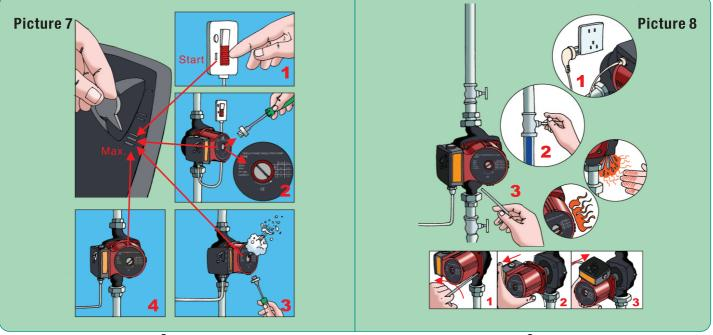




• After installed, pump must be deflated before working for the first time. Shown as Picture 7.

3. Maintenance and repair

 Attention: If damaged, the power cord must be exchanged by factory or akin technician in order to avoid danger. The maintenance procedures are shown in Picture 8.





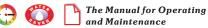


- Common troubles diagnostic list.

Common troubles	Causes of troubles	The measures of eliminating troubles
	Power supply is not well connected.	Check the fuse or the connection of electri- city that possibly loose.
Pump can't be started up	Electric capacitor is damaged.	Exchange a new electric capacitor.
	Bearing blocked the pump's running.	Make it run in a high speed in short time or loosen the rator with a screwdriver at the end of shaft.
	There is impurity in pump.	Disconnect pump to clean.
There is noise in the system.	The pump flow is made too high.	Adapt to a lower speed
	There is gas in the pump.	Release the gas up.
	There is gas in the pump.	Release the gas up.
There is noise in the pump.	The inlet hydraulic pressure is too low.	Increase hydraulic pressure of inlet or check gas volume in the enlarged slot.

Customer feedback





GUARANTEE CARD

Single-phase Pipeline Shield Electric Pump

Type of the pump		Invoice No.	
The leaving No.		Purchase Date	
Dealer	This card is	valid with de	aler's stamp
User Name			
Address			
Zip Code			

Welcome to use our products. We will provide you with high quality services.

User Guarantee Regulations

 If water pump fails, contact the original purchase shop or local dealer with purchase invoice and guarantee card to solve the problem;

• Guarantee period:1 year;

• Production batch number MD type of water pump to be repaired must be consistent with records on guarantee card and invoice, otherwise, guaranteed repair will not be provided.

The following conditions are not within guaranteed free repair range

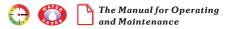
• Damages caused by normal wear and man-made or various natural hazards;

- Unauthorized retrofit, dismantlement and repair by user;
- Damages caused by incorrect installation or application.

Repair record

Date	Failure description	Damaged parts	Remarks	Repaired by





		acking Date_	
Name	Quantity	Name	Quantity
Shield Pump	1	Guarantee Card	1
] Manual	1	□ Joint	2
☐ Certificate ☐ of quality	1	Seal Ring	2
]:Means no	such accessor	У	
Checker	1	Type of the	

CERTIFICATE OF QUALITY

